

TOTAL GRANT AMOUNT

### MONTHLY STATISTICAL REPORT

John Davis, Executive Director

### FIELD OPERATIONS PROGRAMS

Month: November 2017 Date Released: 01/18/2018

(\$3,409)

TEMPORARY ASSISTANCE FOR NEEDY FAMILIES <sup>1</sup>								
MONEY PAYMENT				Net Change From: October 2017			per 2017	
			ONE-MONTH				ONE-MONTH	
		ZERO	SUSPEND	AVERAGE		ZERO	SUSPEND	AVERAGE
	GRANT	GRANT <sup>2</sup>	TANF	GRANT	GRANT	GRANT	TANF	GRANT
Families	5,038	19	0	\$138.43	(35)	7	(4)	\$0.28
Recipients	10,116	49	0	\$68.94	(105)	18	(8)	\$0.37
Adults	2,167	15	0		(12)	4	0	
Children	7,949	34	0		(93)	14	(8)	

\$697,410

SUPPLEMENTAL NUTRITION ASSISTANCE PROGRAM (SNAP)				
		Net Change From: October 2017		
		AVERAGE		AVERAGE
	NUMBER	BENEFIT VALUE	NUMBER	BENEFIT VALUE
Households	239,935	\$249.04	(647)	(\$0.37)
Persons	525,388	\$113.73	(1,686)	(\$0.11)
BENEFIT VALUE \$59,753,951				(\$249,200)
COST PER MEAL \$1.26				\$0.04

TANF AND SNAP COLLECTIONS				
		Net Change From:		
	AMOUNT	October 2017		
TANF/AFDC Overpayment Collections	\$1,164	\$186		
SNAP Overissuance Collections	\$338,796	(\$6,982)		

<sup>&</sup>lt;sup>1</sup> Total TANF program [TANF-Basic and TANF-Unemployed Parent (UP)]. Totals include UP data: 2 cases, 7 recipients, \$201 grant amount.

Cases eligible for a money payment, but not legally entitled to a check because of \$10 minimum payment.



# MONTHLY STATISTICAL REPORT FIELD OPERATIONS PROGRAMS

Month: November 2017 Date Released: 01/18/2018

#### **CHILD SUPPORT CASELOAD DATA**

	CASES	Net Change From: October 2017
TOTAL	305,546	191
TANF/Foster Care	9,275	(25)
Non-TANF	270,812	97
TANF/Foster Care Arrears Only	23,497	130
Non-IV-D	1,962	(11)

#### **NONCUSTODIAL PARENTS LOCATED**

	NUMBER	Net Change From:
	NUMBER	October 2017
TOTAL	5,093	(907)
TANF/Foster Care Arrears Only	373	(52)
Non-TANF	4,720	(855)

### **CASES WITH COLLECTIONS**

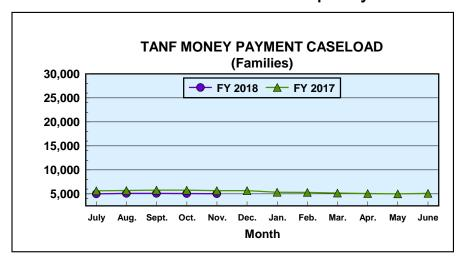
		Net Change From:
	NUMBER	October 2017
TOTAL CASES	81,109	(949)

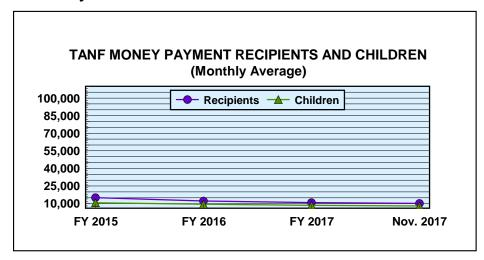
#### **TOTAL CHILD SUPPORT COLLECTIONS**

Τ			Net Change From:
		AMOUNT	October 2017
	COLLECTED	\$27,507,202	(\$1,546,704)

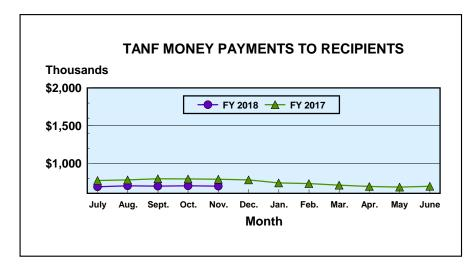
Month: November 2017 Field Operations Programs

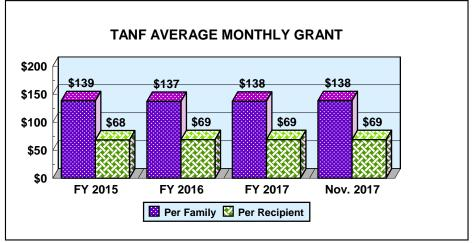
Temporary Assistance for Needy Families





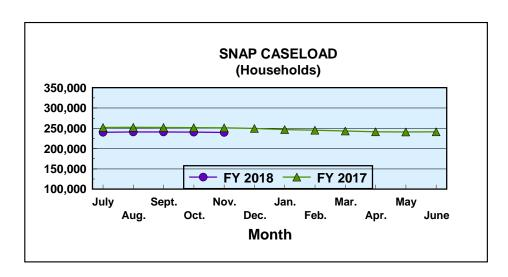
Date Released: 01/18/2018

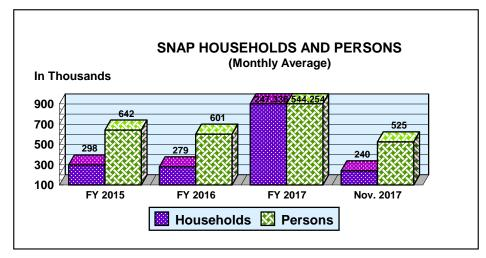


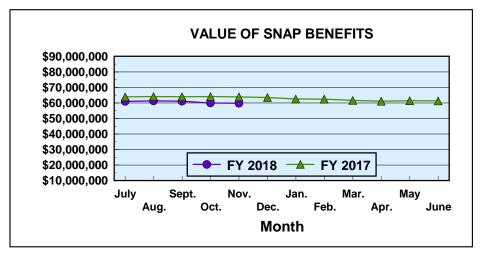


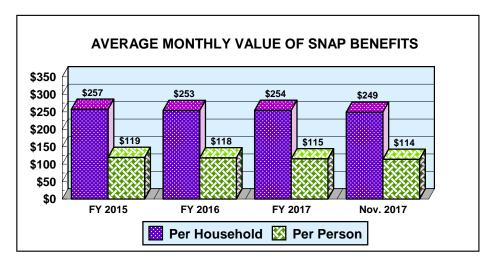
Month: November 2017 Date Released: 01/18/2018

# Field Operations Programs Supplemental Nutrition Assistance Program (SNAP)



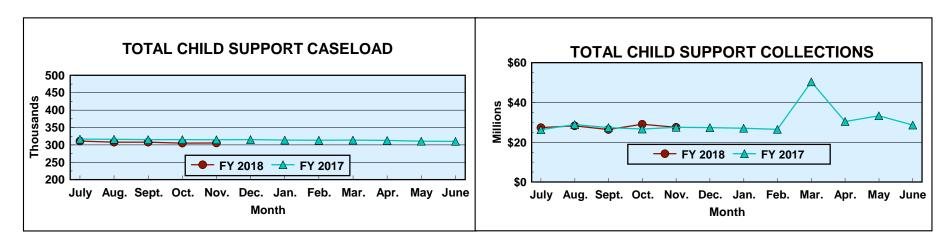






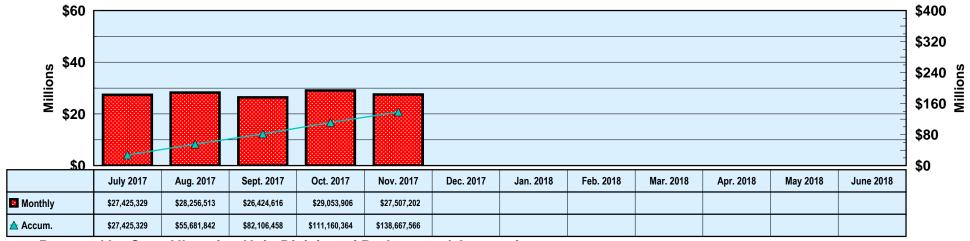
Month: November 2017 Date Released: 01/18/2018

# Field Operations Programs Child Support Enforcement Program



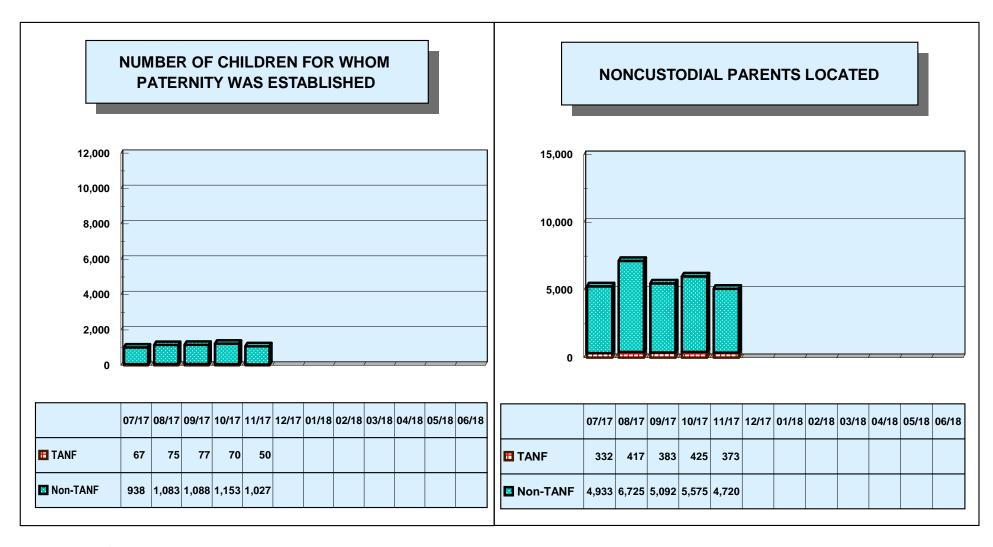
### **FY 2018 TOTAL COLLECTIONS**

(ACCUMULATED MONTHLY)



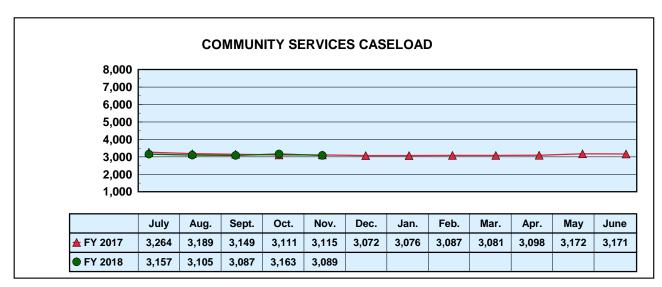
Month: November 2017 Date Released: 01/18/2018

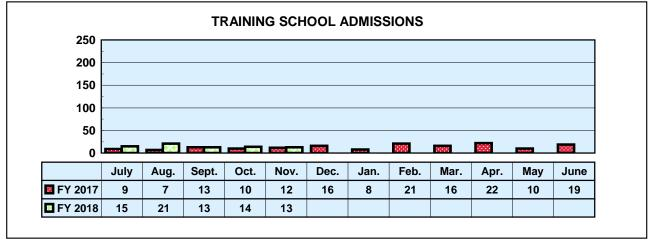
# Field Operations Programs Child Support Enforcement Program



Date Released: 01/18/2018 Month: November 2017

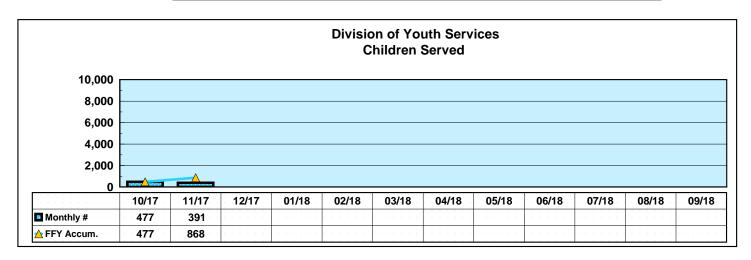
### **Division of Youth Services**

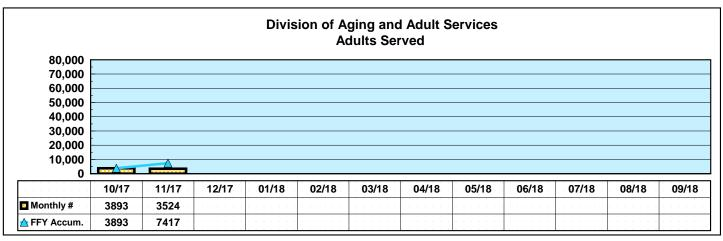




Month: November 2017 Social Services Block Grant Date Released: 01/18/2018

### NEW CLIENTS SERVED FEDERAL FISCAL YEAR 2018\*

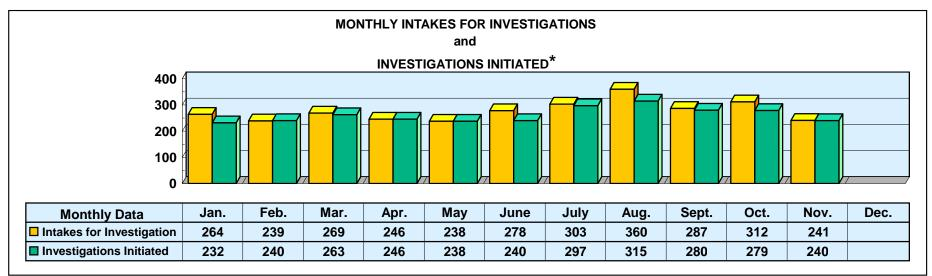


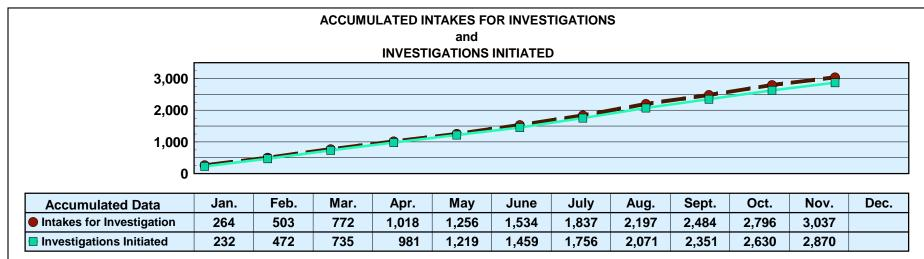


<sup>\*</sup>Reflects unduplicated count of clients served monthly.

Date Released: 01/18/2018

### Month: November 2017 Division of Aging and Adult Services ADULT PROTECTIVE SERVICES





<sup>\*</sup>An approximate manual count.