

MONTHLY STATISTICAL REPORT

John Davis, Executive Director

FIELD OPERATIONS PROGRAMS

Month: December 2017 Date Released: 02/15/2018

TEMPORARY ASSISTANCE FOR NEEDY FAMILIES ¹								
	MONEY	PAYMENT				Net Char	nge From: Novem	ber 2017
		ZERO	ONE-MONTH SUSPEND	AVERAGE		ZERO	ONE-MONTH SUSPEND	AVERAGE
	GRANT	GRANT ²	TANF	GRANT	GRANT	GRANT	TANF	GRANT
Families	4,912	21	12	\$138.10	(126)	2	12	(\$0.33)
Recipients	9,837	49	22	\$68.96	(279)	0	22	\$0.02
Adults	2,080	18	8		(87)	3	8	
Children	7,757	31	14		(192)	(3)	14	
TOTAL GRA	TOTAL GRANT AMOUNT \$678,342				(\$19,068))		

SUPPLEMENTAL NUTRITION ASSISTANCE PROGRAM (SNAP)				
			Net Change From: November 2017	
		AVERAGE		AVERAGE
	NUMBER	BENEFIT VALUE	NUMBER	BENEFIT VALUE
Households	238,945	\$248.46	(990)	(\$0.58)
Persons	522,675	\$113.58	(2,713)	(\$0.15)
BENEFIT VALUE \$59,367,610			(\$386,341)	
COST PER MEAL \$1.22			(\$0.04)	

TANF AND SNAP COLLECTIONS			
		Net Change From:	
	AMOUNT	November 2017	
TANF/AFDC Overpayment Collections	\$1,050	(\$114)	
SNAP Overissuance Collections	\$336,636	(\$2,160)	

- 1 Total TANF program [TANF-Basic and TANF-Unemployed Parent (UP)]. Totals include UP data: 2 cases, 16 recipients, \$417 grant amount.
- ² Cases eligible for a money payment, but not legally entitled to a check because of \$10 minimum payment.



MONTHLY STATISTICAL REPORT FIELD OPERATIONS PROGRAMS

Month: December 2017 Date Released: 02/15/2018

CHILD SUPPORT CASELOAD DATA

	CASES	Net Change From: November 2017
TOTAL	304,292	(1,254)
TANF/Foster Care	9,152	(123)
Non-TANF	269,614	(1,198)
TANF/Foster Care Arrears Only	23,558	61
Non-IV-D	1,968	6

NONCUSTODIAL PARENTS LOCATED

	NUMBER	Net Change From: November 2017
TOTAL	4,606	(487)
TANF/Foster Care Arrears Only	344	(29)
Non-TANF	4,262	(458)

CASES WITH COLLECTIONS

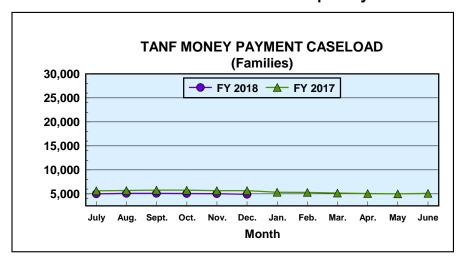
		Net Change From:
	NUMBER	November 2017
TOTAL CASES	80,922	(187)

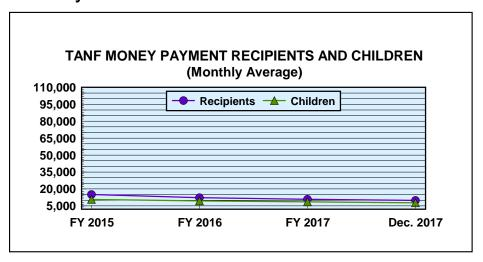
TOTAL CHILD SUPPORT COLLECTIONS

1			Net Change From:
		AMOUNT	November 2017
	COLLECTED	\$26,800,059	(\$707,143)

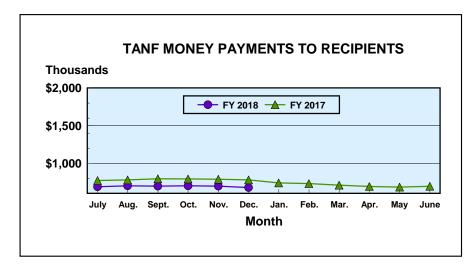
Month: December 2017 Field Operations Programs

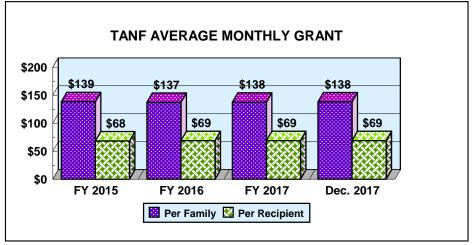
Temporary Assistance for Needy Families





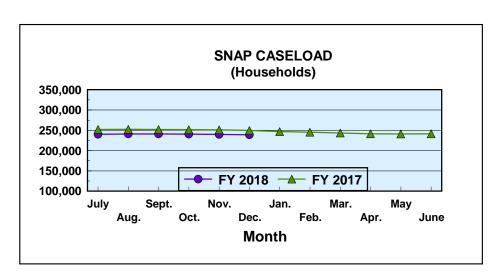
Date Released: 02/15/2018

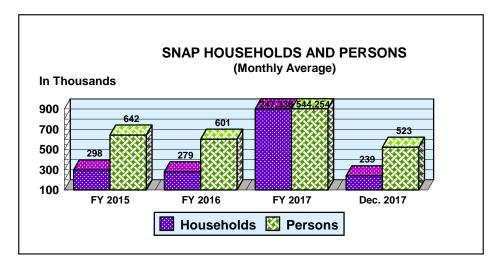


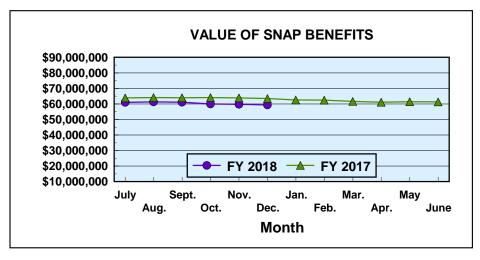


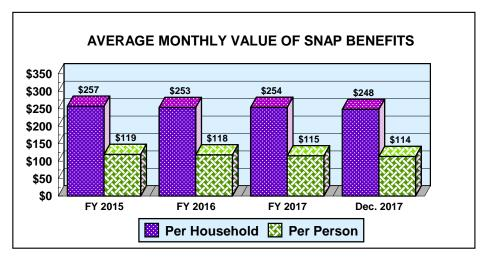
Month: December 2017 Date Released: 02/15/2018

Field Operations Programs Supplemental Nutrition Assistance Program (SNAP)

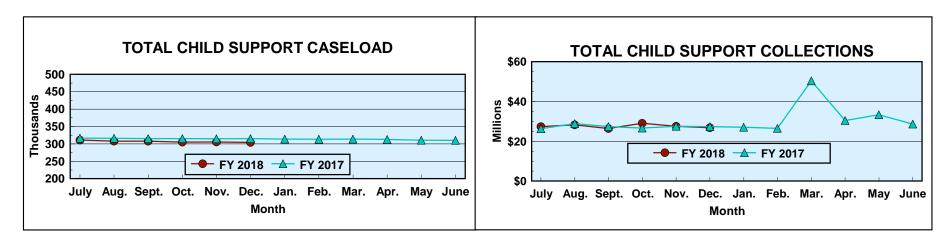






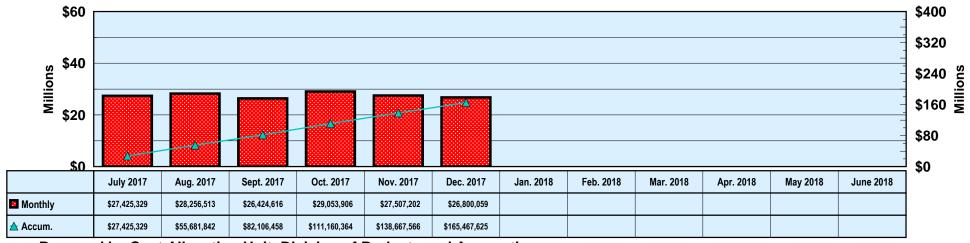


Field Operations Programs Child Support Enforcement Program



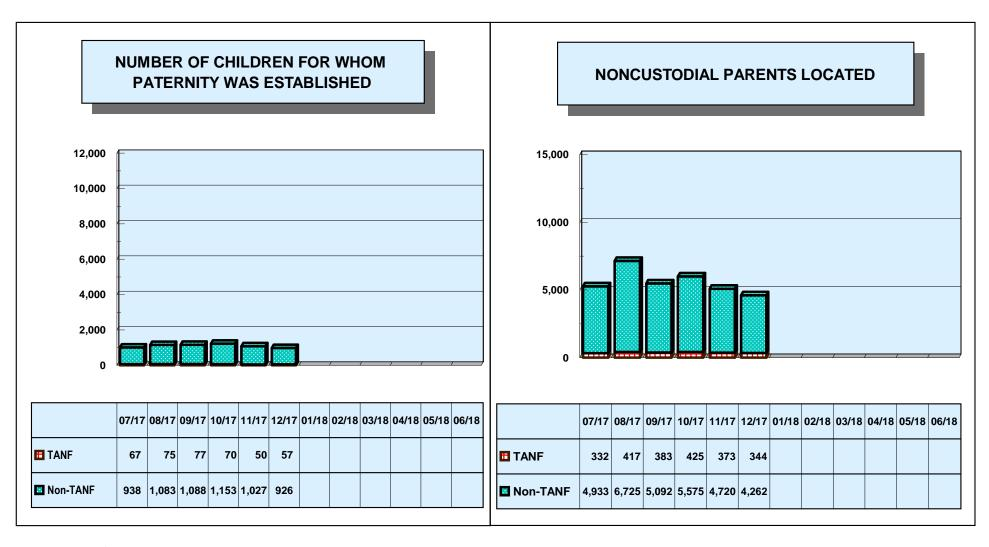
FY 2018 TOTAL COLLECTIONS

(ACCUMULATED MONTHLY)



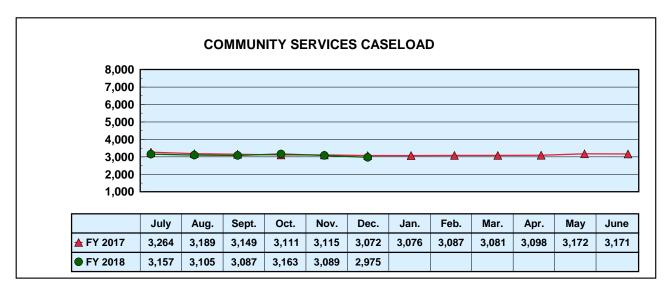
Month: December 2017 Date Released: 02/15/2018

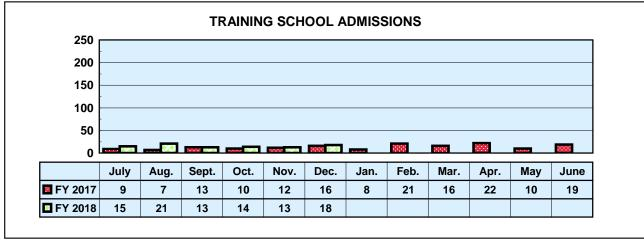
Field Operations Programs Child Support Enforcement Program



Date Released: 02/15/2018 Month: December 2017

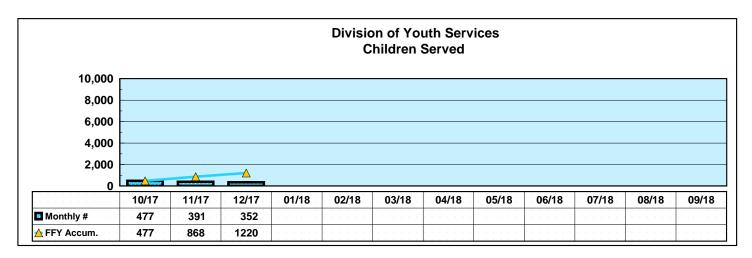
Division of Youth Services

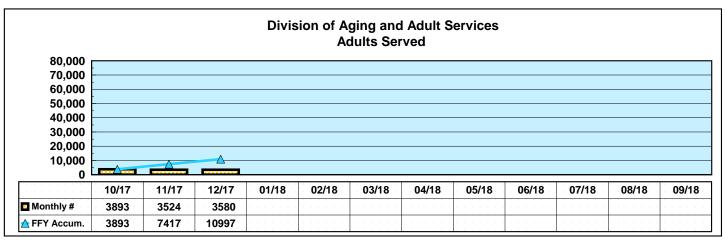




Month: December 2017 Social Services Block Grant Date Released: 02/15/2018

NEW CLIENTS SERVED FEDERAL FISCAL YEAR 2018*

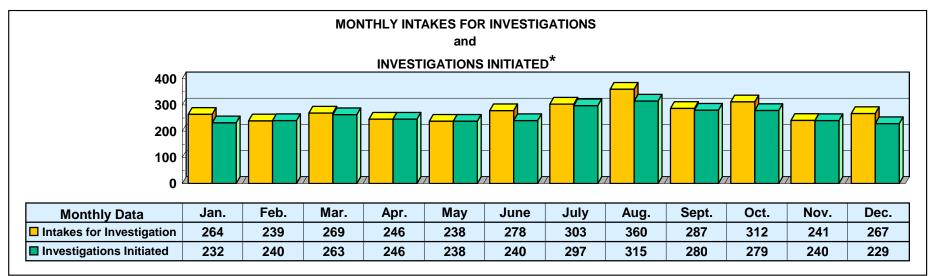


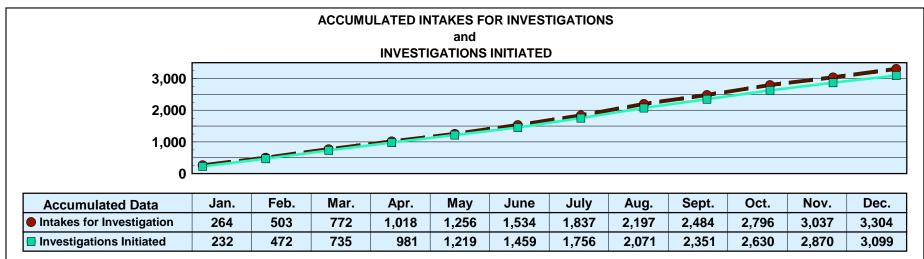


^{*}Reflects unduplicated count of clients served monthly.

Date Released: 02/15/2018

Month: December 2017 Division of Aging and Adult Services ADULT PROTECTIVE SERVICES





^{*}An approximate manual count.