

**SNAP Overissuance Collections** 

#### MONTHLY STATISTICAL REPORT

John Davis, Executive Director

#### FIELD OPERATIONS PROGRAMS

Month: December 2015 Date Released: 02/16/2016

### TEMPORARY ASSISTANCE FOR NEEDY FAMILIES<sup>1</sup>

	MONEY PAYMENT					Net Change From: November 2015			
			ONE-MONTH				ONE-MONTH		
		ZERO	SUSPEND	AVERAGE		ZERO	SUSPEND	AVERAGE	
	GRANT	GRANT <sup>2</sup>	TANF	GRANT	GRANT	GRANT	TANF	GRANT	
Families	6,327	41	8	\$137.34	(154)	29	(2)	(\$0.43)	
Recipients	12,704	90	17	\$68.40	(321)	61	(12)	(\$0.15)	
Adults	2,867	29	8		(138)	20	(1)		
Children	9,837	61	9		(183)	41	(11)		
TOTAL GRANT AMOUNT \$868,921				(\$23,950)	)				

#### SUPPLEMENTAL NUTRITION ASSISTANCE PROGRAM (SNAP)

			Net Change From: November 2015	
		AVERAGE		AVERAGE
	NUMBER	BENEFIT VALUE	NUMBER	BENEFIT VALUE
Households	293,030	\$252.92	(1,870)	(\$0.12)
Persons	621,771	\$119.20	(3,609)	(\$0.12)
BENEFIT VALUE		\$74,113,795		(\$506,985)
COST PER MEAL		\$1.28		(\$0.05)

TANF AND SNAP COLLECTIONS				
		Net Change From:		
	AMOUNT	November 2015		
TANF/AFDC Overpayment Collections	\$1,772	(\$522)		

Prepared by Research and Statistics Unit, Division of Budgets and Accounting.

\$237,777

(\$8,155)

<sup>&</sup>lt;sup>1</sup> Total TANF program [TANF-Basic and TANF-Unemployed Parent (UP)]. Totals include UP data: 2 cases, 10 recipients, \$368 grant amount.

<sup>&</sup>lt;sup>2</sup> Cases eligible for a money payment, but not legally entitled to a check because of \$10 minimum payment.



# MONTHLY STATISTICAL REPORT FIELD OPERATIONS PROGRAMS

Month: December 2015

Date Released: 02/16/2016

#### **CHILD SUPPORT CASELOAD DATA**

	CASES	Net Change From: November 2015
TOTAL	326,301	(157)
TANF/Foster Care	11,079	(107)
Non-TANF	288,615	(83)
TANF/Foster Care Arrears Only	24,422	44
Non-IV-D	2,185	(11)

#### **NONCUSTODIAL PARENTS LOCATED**

	NUMBER	Net Change From: November 2015
TOTAL	5,764	(158)
TANF/Foster Care Arrears Only	387	(47)
Non-TANF	5,377	(111)

### CASES WITH COLLECTIONS

Net Change From:
November 2015
(1,044)

#### **TOTAL CHILD SUPPORT COLLECTIONS**

			Net Change From:
		AMOUNT	November 2015
C	OLLECTED	\$26,195,526	(\$1,548,473)



# MONTHLY STATISTICAL REPORT FAMILY AND CHILDREN'S SERVICES

Month: December 2015

Date Released: 02/16/2016

# CHILD ABUSE/NEGLECT REPORTS INVESTIGATED STATEWIDE<sup>1</sup>

Number	Net Change From:	Net Change From:
Investigated	November 2015	December 2014
2,246	152	256

<sup>1</sup> Tentative figures.

FINALIZED ADOPTIONS <sup>1</sup>					
Number	Net Change From: November 2015	Net Change From: December 2014			
	13 (80) <sup>2</sup>	(5)			

- <sup>1</sup> Finalized adoptions accumulated July December 2015 were 192.
- <sup>2</sup> Difference reflects corrected November figure.

#### ADOPTION ASSISTANCE PROGRAM

		Net Change From: November 2015		
RECIPIENTS	AMOUNT	RECIPIENTS	AMOUNT	
2,919	\$1,408,097.71	103	\$81,820.54	

#### PRIMARY SERVICE RECIPIENTS

	Net Change From:
NUMBER	November 2015
10,340	1,726

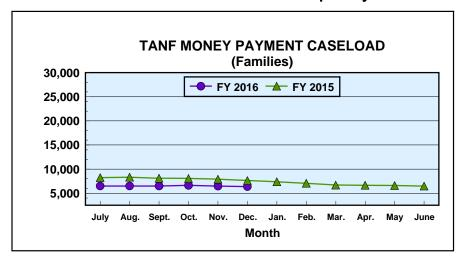
#### **FOSTER HOME BOARD PAYMENT DATA**

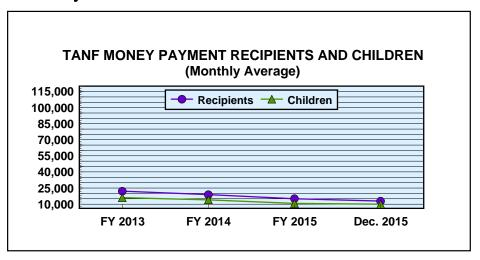
				Net Change From: November 2015		
	CHILDREN	HOMES	BOARD PAYMENTS <sup>1</sup>	CHILDREN	HOMES	BOARD PAYMENTS
TOTAL	2,714	1,284	\$2,077,502.62	(22)	(25)	\$101,230.52
Title IV-E	903	323	\$662,147.52	(10)	(27)	\$1,598.12
Title IV-B	1,811	961	\$1,415,355.10	(12)	2	\$99,632.40

<sup>&</sup>lt;sup>1</sup> Total payment amount includes contract facilities.

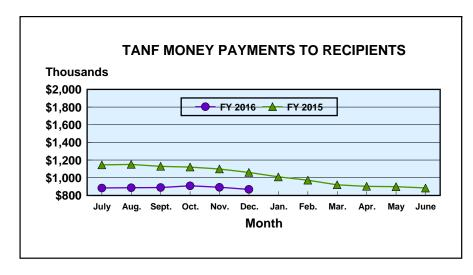
Month: December 2015 Field Operations Programs

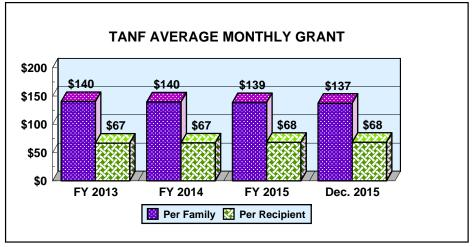
Temporary Assistance for Needy Families





Date Released: 02/16/16



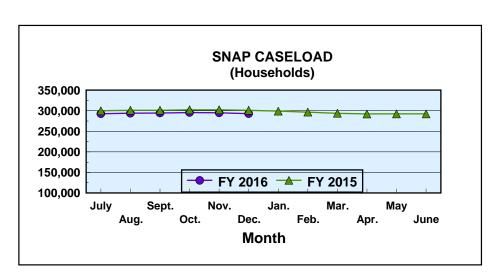


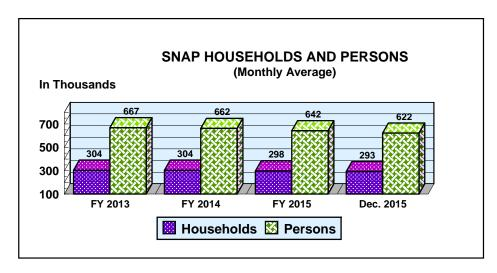
Month: December 2015

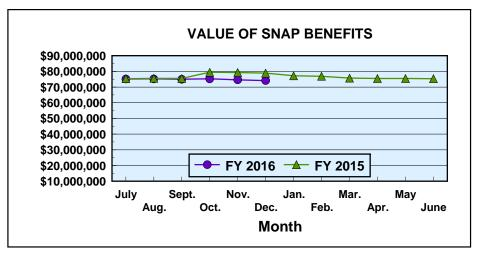
Date Released: 02/16/16

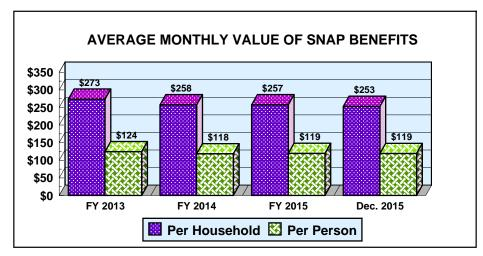
Programs

Field Operations Programs
Supplemental Nutrition Assistance Program (SNAP)





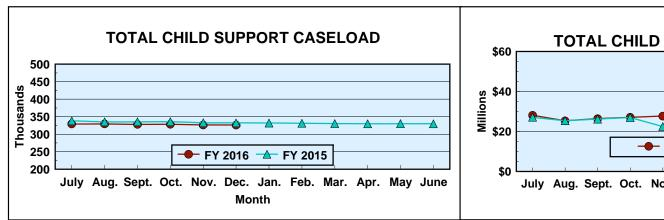


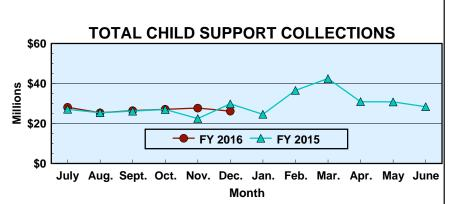


Month: December 2015

Date Released: 02/16/16

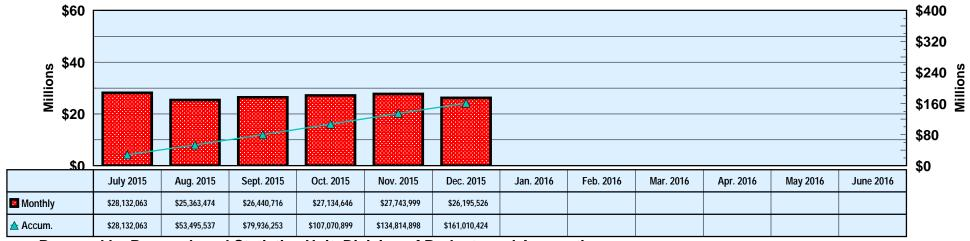
# Field Operations Programs Child Support Enforcement Program





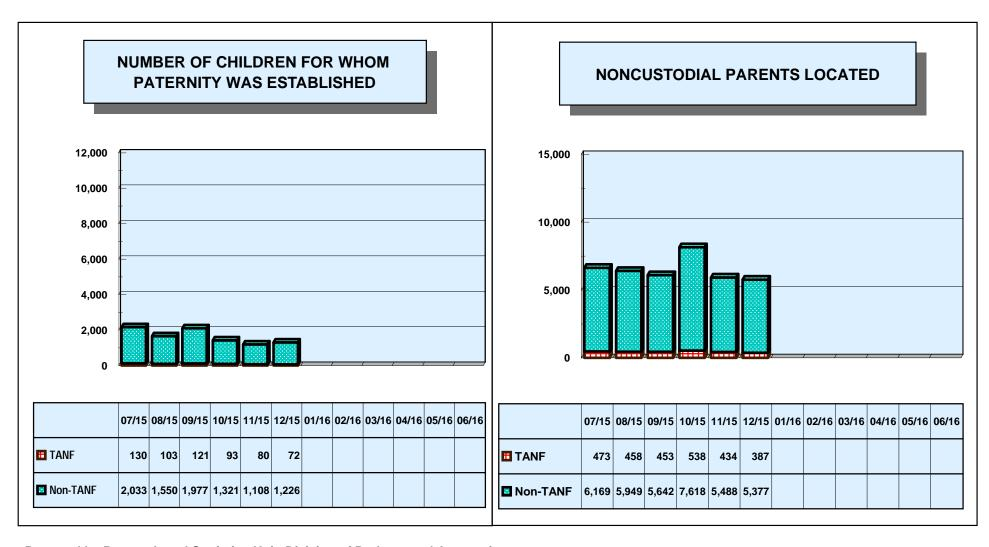
#### **FY 2016 TOTAL COLLECTIONS**

(ACCUMULATED MONTHLY)



Month: December 2015 Date Released: 02/16/16

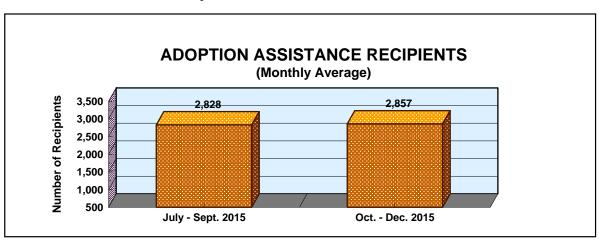
# Field Operations Programs Child Support Enforcement Program

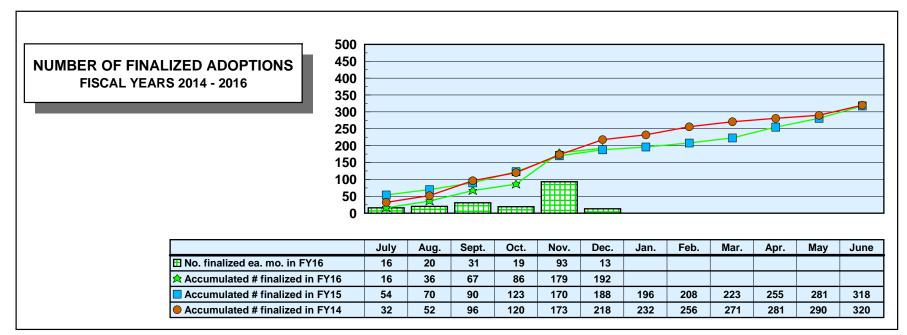


Date Released: 02/16/16

Month: December 2015

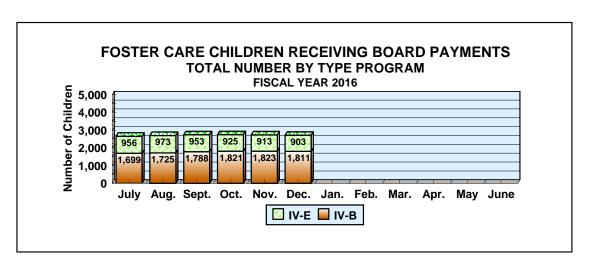
#### Family and Children's Services

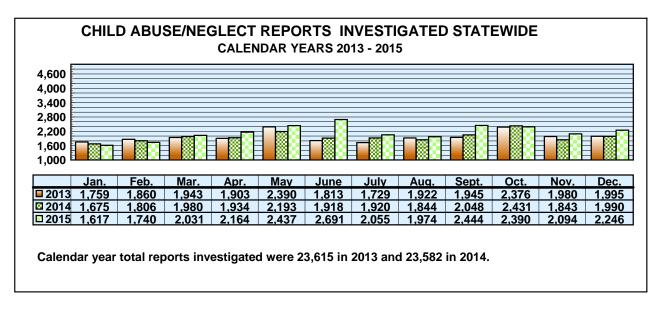




Month: December 2015 Date Released: 02/16/16

#### **Family and Children's Services**

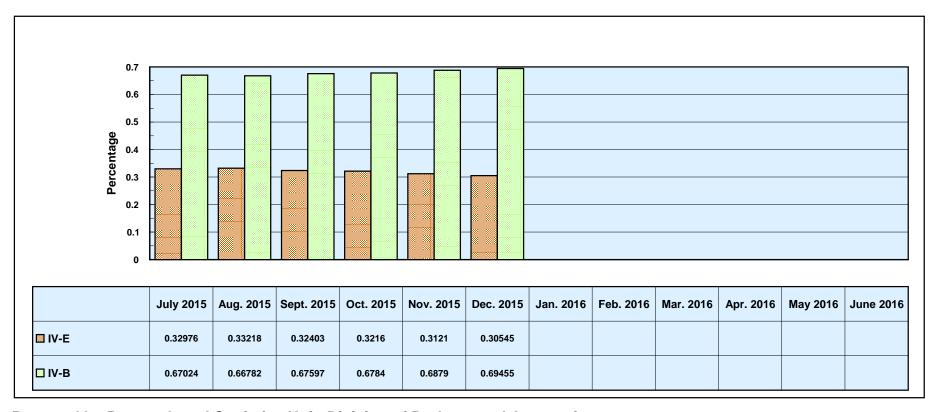




# Mississippi Department of Human Services Monthly IV-E/IV-B Penetration Rate

Month: December 2015 Date Released: 02/16/16

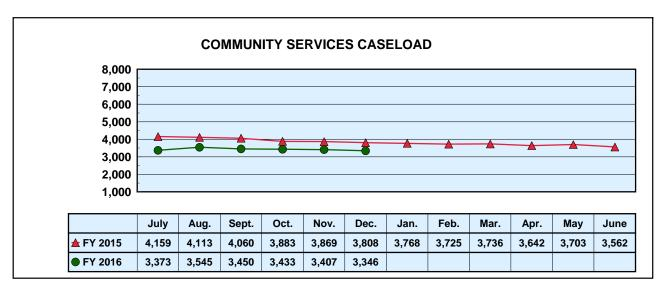
### Family and Children's Services

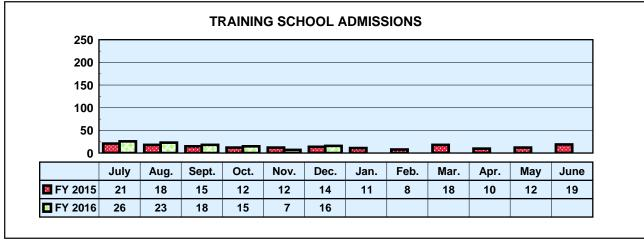


Date Released: 02/16/16

Month: December 2015

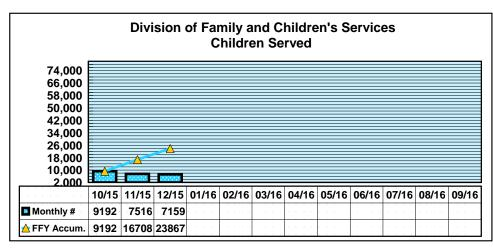
#### **Division of Youth Services**

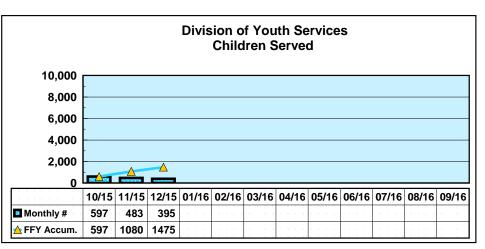


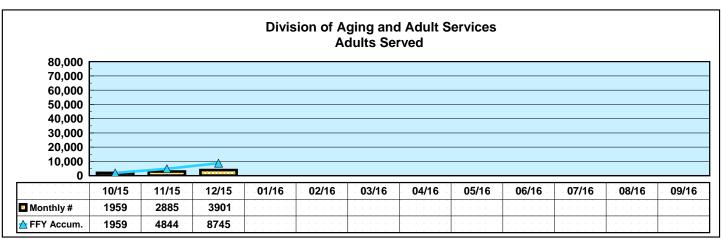


Month: December 2015 Social Services Block Grant Date Released: 02/16/16

# NEW CLIENTS SERVED FEDERAL FISCAL YEAR 2016\*





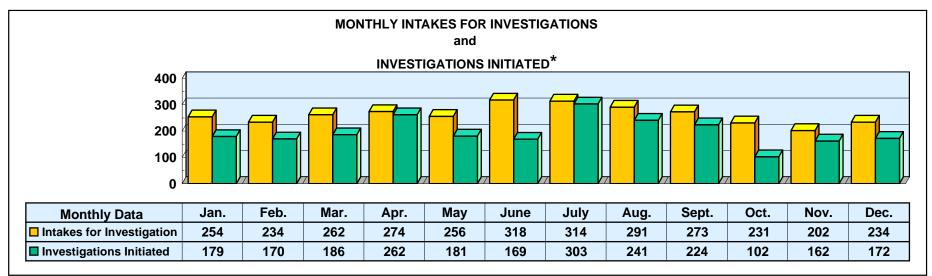


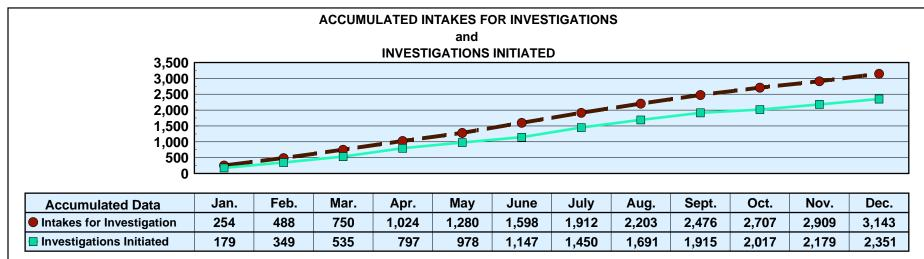
<sup>\*</sup>Reflects unduplicated count of clients served monthly.

<sup>\*\*</sup>Data unavailable.

Date Released: 02/16/16

# Month: December 2015 Division of Aging and Adult Services ADULT PROTECTIVE SERVICES





<sup>\*</sup>An approximate manual count.