

MONTHLY STATISTICAL REPORT

Richard A. Berry, Executive Director

FIELD OPERATIONS PROGRAMS

Month: September 2015 Date Released: 11/16/2015

	TEMPORARY ASSISTANCE FOR NEEDY FAMILIES ¹								
	MONEY PAYMENT				Net Change From: August 2015			st 2015	
			ONE-MONTH				ONE-MONTH		
		ZERO	SUSPEND	AVERAGE		ZERO	SUSPEND	AVERAGE	
	GRANT	GRANT ²	TANF	GRANT	GRANT	GRANT	TANF	GRANT	
Families	6,477	20	10	\$137.42	10	(16)	6	\$0.18	
Recipients	13,031	40	18	\$68.31	124	(48)	9	(\$0.46)	
Adults	2,958	11	8		48	(17)	4		
Children	10,073	29	10		76	(31)	5		
TOTAL GRA	TOTAL GRANT AMOUNT \$890,098					\$2,537			

	SUPPLEMENTAL NUTRITION ASSISTANCE PROGRAM (SNAP)						
	Net Change From: August 2015			n: August 2015			
	AVERAGE			AVERAGE			
	NUMBER	BENEFIT VALUE	NUMBER	BENEFIT VALUE			
Households	294,402	\$254.65	485	(\$1.29)			
Persons	627,502	\$119.47	(1,614)	(\$0.10)			
BENEFIT VALUE \$74,968,945				(\$256,848)			
COST PER MEAL		\$1.33		\$0.04			

TANF AND SNAP COLLECTIONS						
		Net Change From:				
	AMOUNT	August 2015				
TANF/AFDC Overpayment Collections	\$2,083	\$438				
SNAP Overissuance Collections	\$275,991	\$28,352				

¹ Total TANF program [TANF-Basic and TANF-Unemployed Parent (UP)]. Totals include UP data: 7 cases, 29 recipients, \$1,382 grant amount.

² Cases eligible for a money payment, but not legally entitled to a check because of \$10 minimum payment.



MONTHLY STATISTICAL REPORT FIELD OPERATIONS PROGRAMS

Month: September 2015 Date Released: 11/16/2015

CHILD SUPPORT CASELOAD DATA						
	CASES	Net Change From: August 2015				
TOTAL	327,996	(1,510)				
TANF/Foster Care	11,203	(216)				
Non-TANF	290,298	(1,269)				
TANF/Foster Care Arrears Only	24,283	(42)				
Non-IV-D	2,212	17				

NONCUSTODIAL PARENTS LOCATED					
	NUMBER	Net Change From: August 2015			
TOTAL	6,095	(312)			
TANF/Foster Care Arrears Only	453	(5)			
Non-TANF	5,642	(307)			

CASES WITH COLLECTIONS					
Net Change From NUMBER August 2015					
TOTAL CASES	81,518	233			

TOTAL CHILD SUPPORT COLLECTIONS

		Net Change From:
	AMOUNT	August 2015
	¢00 440 740	¢4 077 040
COLLECTED	\$26,440,716	\$1,077,242



MONTHLY STATISTICAL REPORT FAMILY AND CHILDREN'S SERVICES

Month: September 2015

Date Released: 11/16/2015

CHILD ABUSE/NEGLECT REPORTS INVESTIGATED STATEWIDE¹

Number	Net Change From:	Net Change From:
Investigated	August 2015	September 2014
2,444	470	396

¹ Tentative figures.

FINALIZED ADOPTIONS ¹						
Number	Net Change From: August 2015	Net Change From: September 2014				
26	6	6				

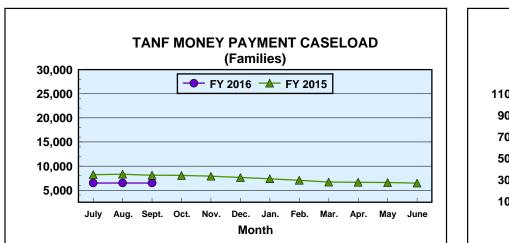
¹ Finalized adoptions accumulated July - September 2015 were 62.

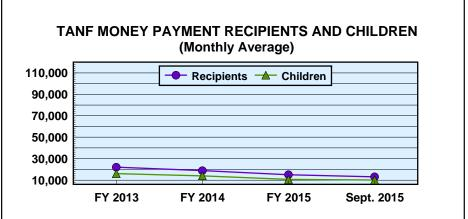
ADOPTION ASSISTANCE PROGRAM			PRIMARY	SERVICE RECIPIENTS	
RECIPIENTS	AMOUNT	Net Change From RECIPIENTS	: August 2015 AMOUNT	NUMBER	Net Change From: August 2015
2,836	\$1,323,069.52	9	(\$1,494.27)	4,812	1,689

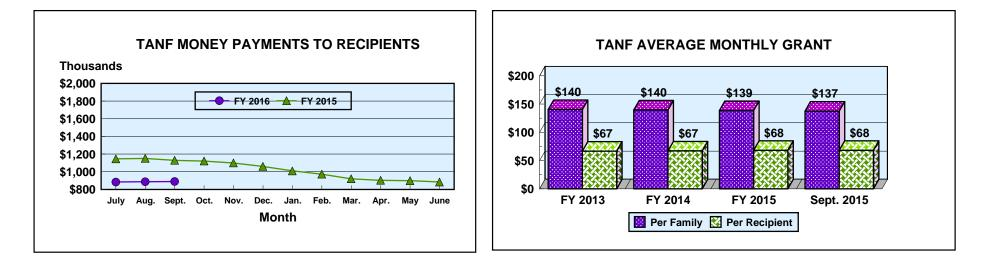
FOSTER HOME BOARD PAYMENT DATA

				Net Change From: August 2015		
	CHILDREN	HOMES	BOARD PAYMENTS ¹	CHILDREN	HOMES	BOARD PAYMENTS
TOTAL	2,741	1,335	\$2,066,717.46	43	(2)	\$44,344.22
Title IV-E	953	382	\$694,698.24	(20)	(26)	(\$31,243.16)
Title IV-B	1,788	953	\$1,372,019.22	63	24	\$75,587.38

¹ Total payment amount includes contract facilities.







Prepared by Research and Statistics Unit, Division of Budgets and Accounting.

Month: September 2015

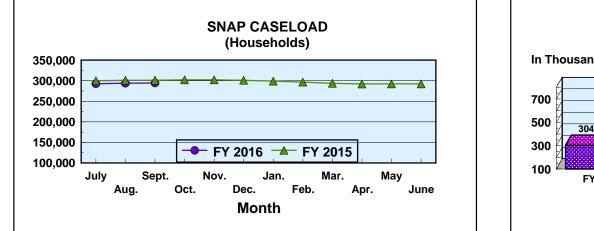
Field Operations Programs Temporary Assistance for Needy Families

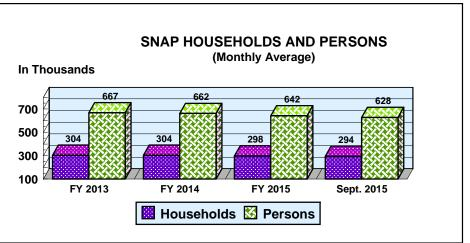
Date Released: 11/16/15

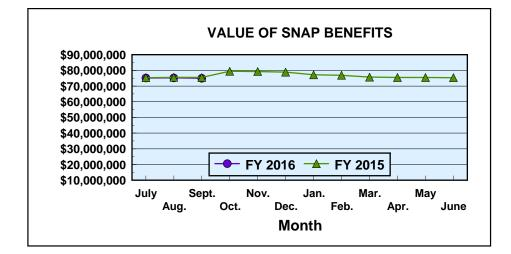
Month: September 2015

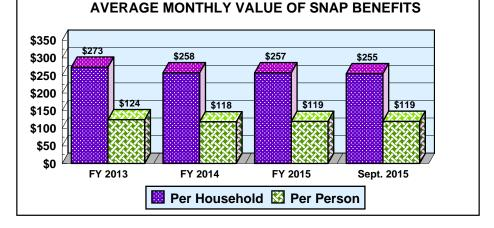
Date Released: 11/16/15

Field Operations Programs Supplemental Nutrition Assistance Program (SNAP)



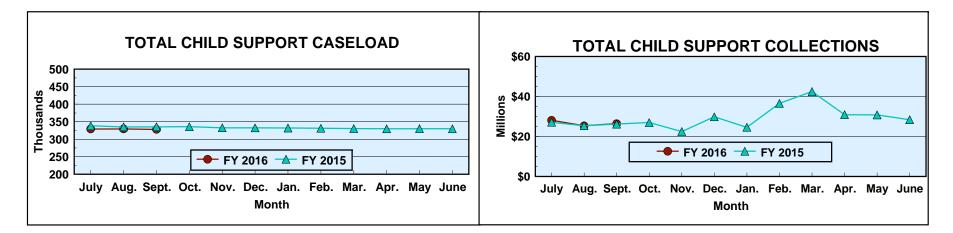






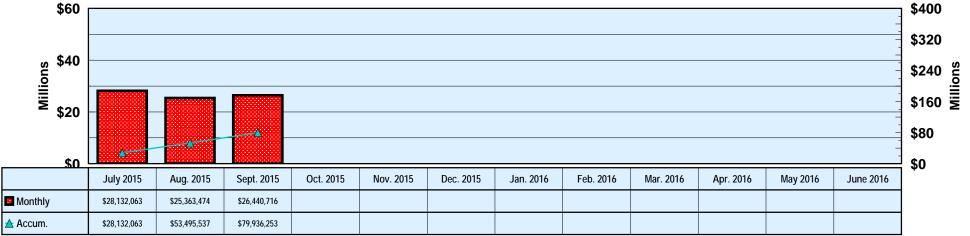
Month: September 2015

Field Operations Programs Child Support Enforcement Program



FY 2016 TOTAL COLLECTIONS

(ACCUMULATED MONTHLY)

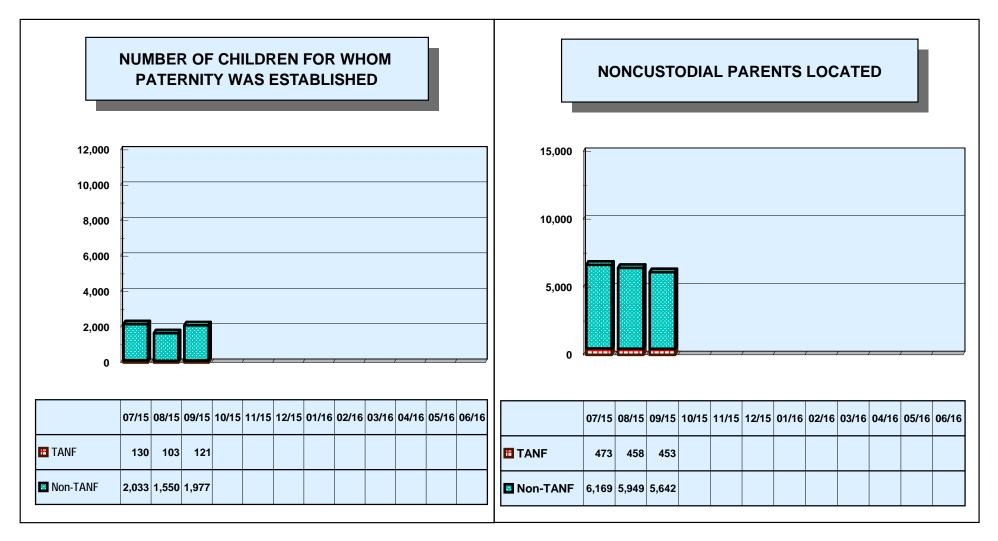


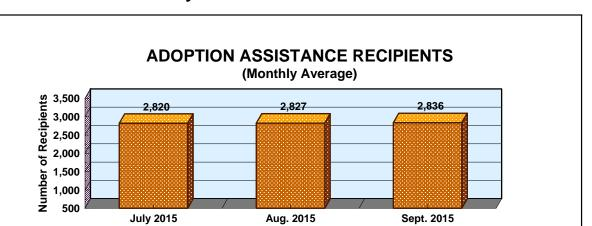
Prepared by Research and Statistics Unit, Division of Budgets and Accounting.

Date Released: 11/16/15

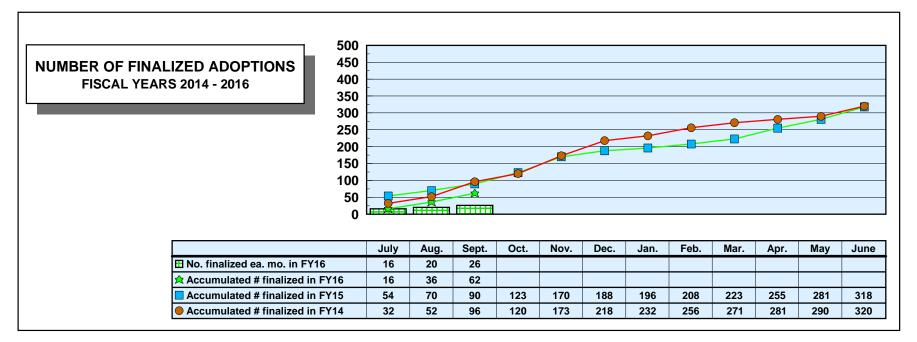
Date Released: 11/16/15

Field Operations Programs Child Support Enforcement Program





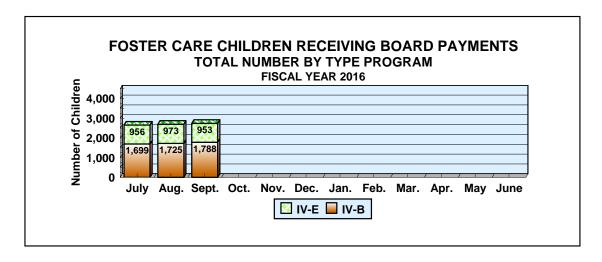
Family and Children's Services

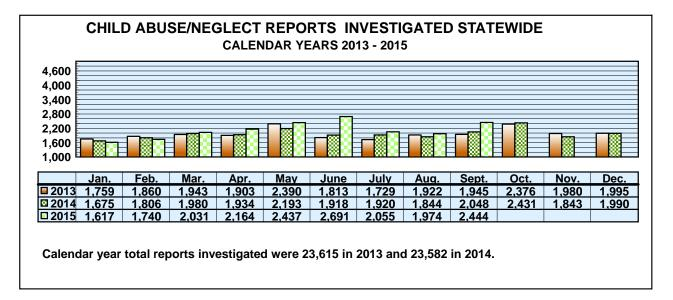


Month: September 2015

Date Released: 11/16/15

Family and Children's Services



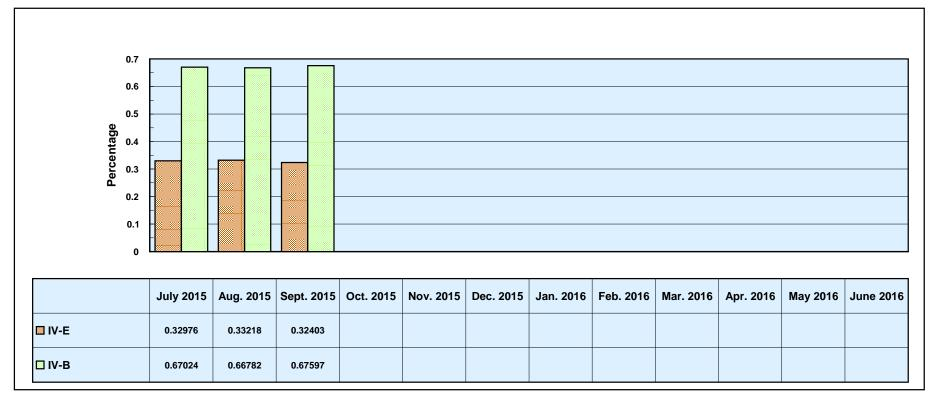


Mississippi Department of Human Services Monthly IV-E/IV-B Penetration Rate

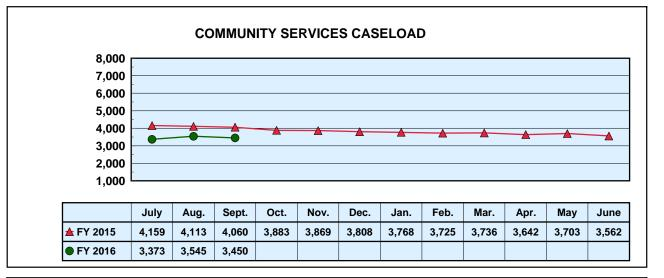
Month: September 2015

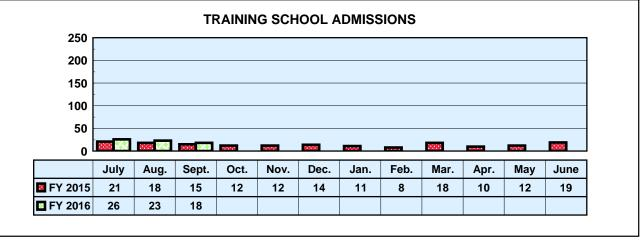
Date Released: 11/16/15

Family and Children's Services



Division of Youth Services





Mississippi Department of Human Services

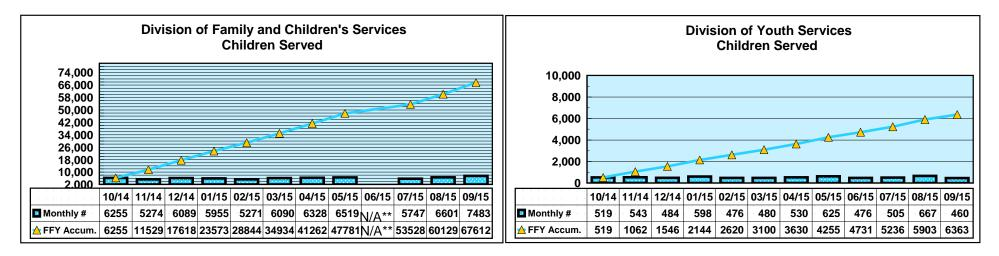
Graphic Overview of Program Data

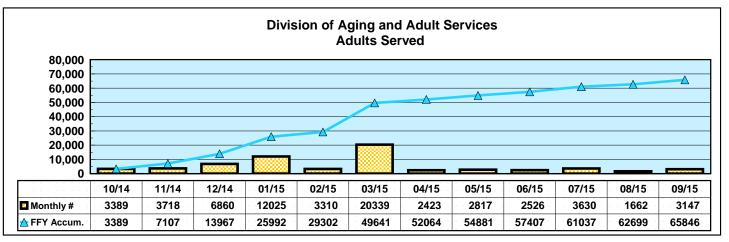
Month: September 2015

Social Services Block Grant

Date Released: 11/16/15

NEW CLIENTS SERVED FEDERAL FISCAL YEAR 2015*





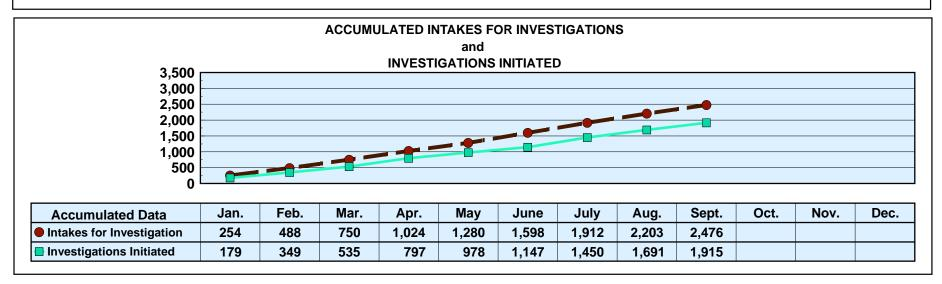
*Reflects unduplicated count of clients served monthly.

**Data unavailable.

Month: September 2015

Division of Aging and Adult Services ADULT PROTECTIVE SERVICES

MONTHLY INTAKES FOR INVESTIGATIONS and **INVESTIGATIONS INITIATED*** 400 300 200 100 0 Monthly Data Jan. Feb. Mar. Apr. May June July Aug. Sept. Oct. Nov. Dec. Intakes for Investigation 254 234 262 274 256 318 314 291 273 Investigations Initiated 179 170 186 262 181 169 303 241 224



*An approximate manual count.

Prepared by Research and Statistics Unit, Division of Budgets and Accounting.

Date Released: 11/16/15